English - Lesson 9

- To write an explanation text (part 2)

In this lesson you will complete the next paragraph of you explanation task – **the gliding paragraph**, using your boxed up plan and the explanation writing toolkit.

The next few pages/slides recap some of the key points from previous lessons that you will need for your writing.

Recap/recall previous learning

In lesson 6 you created a boxing up grid as a plan for your explanation writing about how your 'fantastical creature' flies.

The next 2 slides show the example (model) of the one created by the teacher during the lesson.

Boxing up Plan

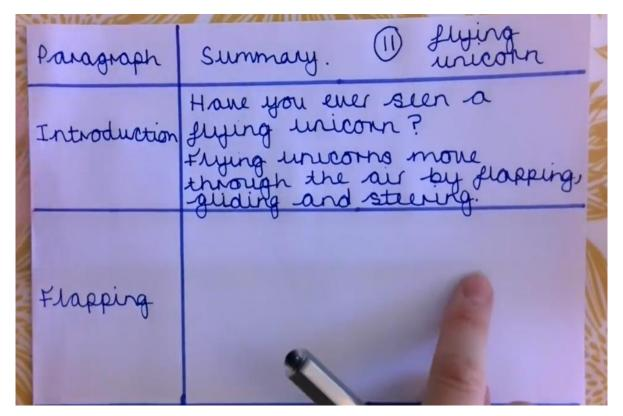
Paragraph	Summary
Introduction	
Flapping	
Gliding	
Steering	

From lesson 6 – Box up for a purpose

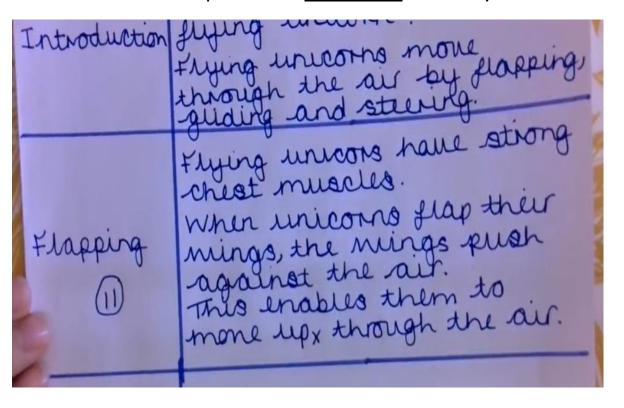
Creating a boxing up plan for an explanation on how your fantastical creature flies.

Boxing up example for 'How a Unicorn Flies' from lesson 6 by Miss McCartney

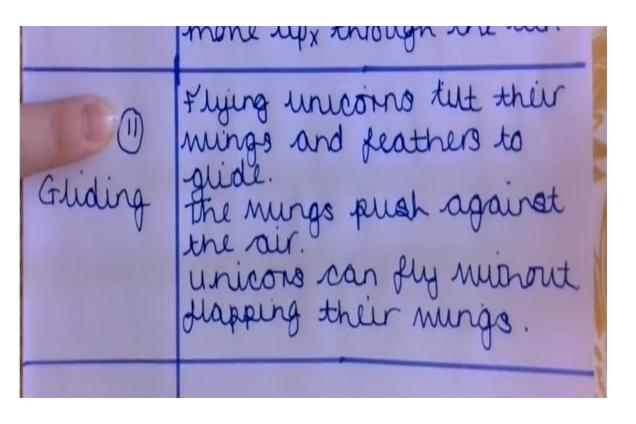
Box 1 - Example of an <u>introduction</u> summary



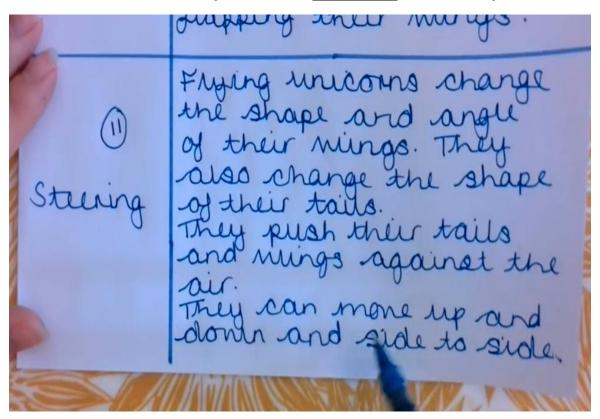
Box 2 - Example of the 'flapping' summary



Box 2 - Example of the 'gliding' summary



Box 2 - Example of the 'steering' summary



Recap/recall previous learning

From lesson 7 –Identifying features of an explanation text. (reading as a writer)

You used an explanation tool kit to identify features a writer uses when writing an explanation text.

Explanations toolkit - to use and refer to when you are writing your explanation text.

-Technical vocab

-Cause and effect

-Subordinating conjunctions

-Present tense

Example from text in lesson – *muscles, flap, further, upwards*.

Example from text in lesson: Dragons have strong chest muscles (cause) and this enables them to flap their wings. (effect)

Example from text in lesson: (e.g. - when, if, as, because,) e.g. As they flapped their wings, their wings push down onto the air.

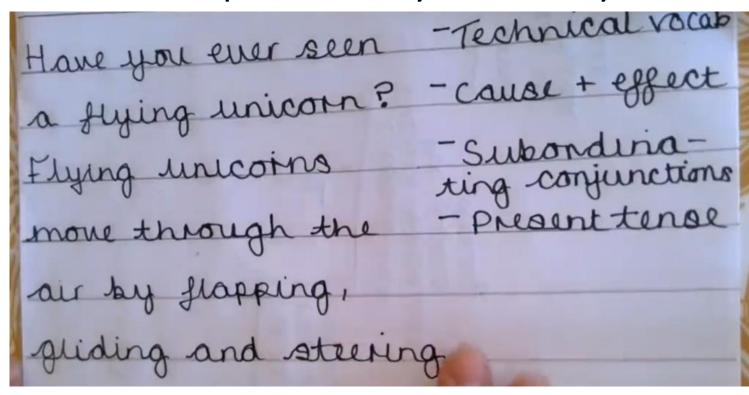
Example from text in lesson —use of *present tense verbs*: e.g. flap, push.

Recap/recall from previous learning

From lesson 8 –To write an explanation (part 1)

You used an <u>explanation tool kit</u> and your <u>boxed up plan</u> on your fantastical creature, to write the introduction and 'flapping' paragraphs of your explanation.

Introduction – example from lesson by Miss McCartney

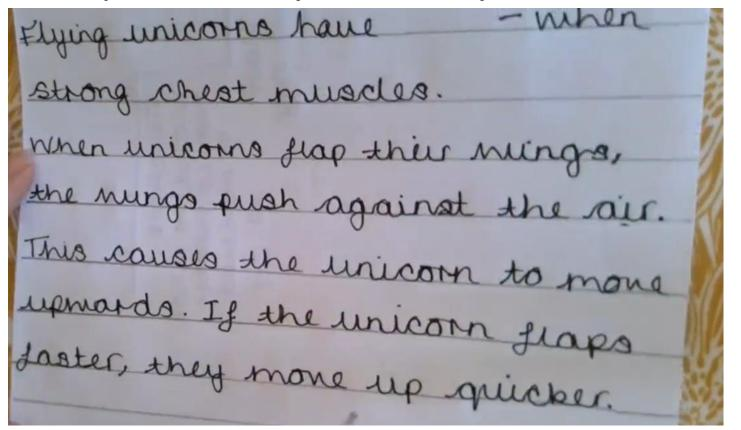


A hooking question and an explanation of how unicorns fly.

Recap/recall from previous learning

Paragraph about 'Flapping'

example from lesson by Miss McCartney



Checking back to the explanation toolkit

'strong chest muscles' - use of technical vocabulary



What did you talk about in your paragraph on you fantastical creature?

'When' 'If' – use of subordinate conjunctions



What subordinate clauses did you use?

'flap; push'





Last 2 sentences



- cause and effect

Today's Task:

To write the **gliding** paragraph for your explanation text on your fantastical creature.

You will need:

- your boxing up plan for your fantastical creature;
- the explanations writing tool kit
- From your boxing up plan, read through your summary about gliding.
- Use this and the explanation toolkit, to write your next paragraph on gliding.

Remember to check your work when you have finished and edit it, if you need to.

I am looking forward to seeing your writing!